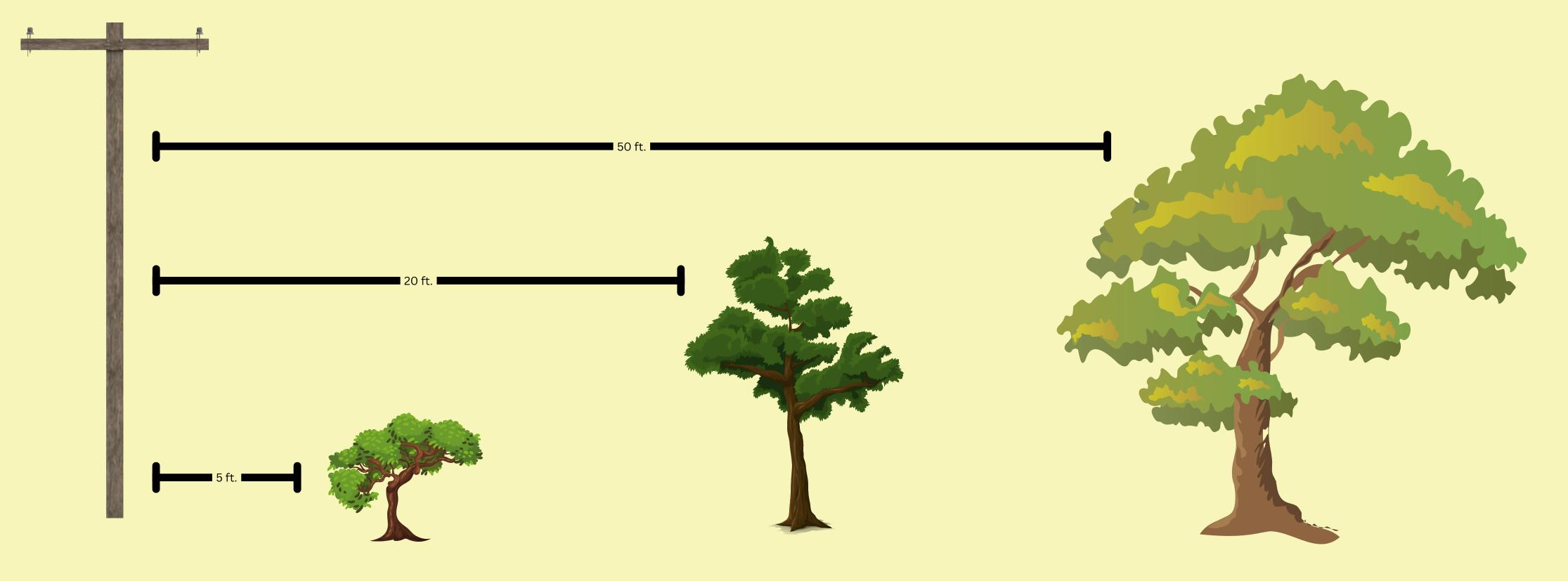


CHOOSING THE IDEAL PLACE FOR YOUR MEN TREE

Right Tree, Right Place

Planting large trees too close to overhead utilities can cause outages and fires.



Small Trees Up to 20 feet tall Plant at least 5 feet from pole

Medium Trees 20-40 feet tall

Large Trees 40+ feet tall

SIDE OF YOUR HOUSE!

LOWER YOUR UTILITY BILLS, PLANT YOUR TREE ON THE WEST OR SOUTH

PRO TIP: TO COOL YOUR HOUSE AND

TREFOLKS

Plant at least 20 feet from pole

Plant at least 50 feet from pole




DIGGING A HOLE FOR YOUR NEW TREE

Lay the tree down and slide it out of its container. Take a look at the root ball and find the <u>root flare</u> before you dig your hole to ensure proper planting depth.

ROOT BALL

The <u>root flare</u> is where the trunk expands at



ROOT FLARE


the tree's base just before the roots begin. You might have to remove soil from around the trunk to find it.

> Dig a shallow, wide planting hole. It should be 2-3 times wider than the root ball, but only as deep as the root ball. <u>The root flare</u>

CAUTION: IF THE TREE IS PLANTED TOO DEEP, NEW ROOTS WILL HAVE DIFFICULTY DEVELOPING DUE TO A LACK OF OXYGEN.







<u>should be visible after</u> <u>backfilling the hole.</u>

PREPARING THE ROOT STEP 50 BALL & FILLING THE HOLE

Inspect the root ball for circling roots. Don't be afraid to handle the root ball! Straighten circling roots or cut them off. CIRCLING ROOTS Cut them before planting to ensure they don't strangle your tree over time.

Straighten the tree in the hole and then backfill with the original soil. Pack the soil around the tree as you fill the hole. Don't fertilize or add **compost to the hole while planting!**

Watering as you fill the hole also helps eliminate air pockets!

PRO TIP: YOU CAN USE ANY EXTRA SOIL TO BUILD A DAM AROUND YOUR TREE. A DAM WILL HELP HOLD WATER, ALLOWING IT TO SOAK DOWN INTO THE ROOTS.



TREFOLKS



HOW TO MULCH YOUR NEW TREE

THE RIGHT WAY TO MULCH

Spread 3 inches of mulch around your tree, keeping mulch away from the tree trunk. KEEP MULCH AWAY FROM TRUNK!

THE WRONG WAY TO MULCH

No mulch volcanoes!



Keep mulch away from the trunk of the tree to avoid decay.

REMINDER: REMEMBER TO EXPOSE THE ROOT FLARE FOR A HAPPILY MULCHED TREE!



3 INCHES DEEP

TREEFOLKS

WATERING YOUR NEW TREE

Water your tree when you plant it, and regularly for the next 3 years.

Newly planted trees,

even native and drought tolerant ones, need 15-20 gallons of water every 7-10 days.

Short on time? Set your garden hose on low flow for 15 minutes at the base of your tree for slow and deep watering.

PRO TIP: WANT TO SPEND SOME QUALITY TIME WITH YOUR TREE? HAND WATER WHILE YOU MONITOR YOUR TREE FOR DISEASE AND INSECTS AND GET TO KNOW IT BETTER.



TREEFOLKS

